WOULD YOU RATHER HOLD THIS OR INICTA



INSTALL THIS?



SaniGard[™] Holding Tank Vent Filter

The most popular vent line odor eliminator

When marine toilets are flushed, air that escapes from the holding tank vent line can cause everyone aboard – including marina neighbors – to hold their noses. However, for more than 20 years, SeaLand® SaniGard Vent Filters have been preventing foul odors from escaping holding tank vent lines in thousands of boats. As a result, many boat manufacturers and boat owners install SaniGard vent filters as a standard odor-prevention measure to assure that everyone can breathe easy all the time.

Key Benefits

- Stops vent odors keeps boat smelling pleasant for an entire boating season
- Range of sizes include fittings, brackets and hardware for easy installation
- Replacement cartridges available

Now, through specially developed testing procedures and blind comparisons, SeaLand SaniGard vent filters have been found to be . . .

the most effective vent filter available.

SaniGard™ Holding Tank Vent Filter

More than 2.4 times better odor adsorption

While newer style vent filters from other manufacturers have been recently developed, none have proven to be more effective at malodorous gas adsorption than the original SeaLand SaniGard vent filter. Our finely calibrated filter media remove the source of offensive odors from vent lines over 2.4 times better than the closest rated competitive filter.

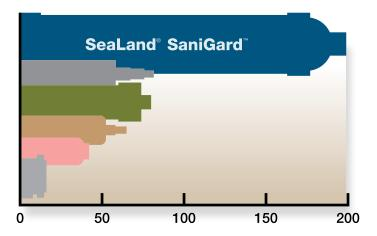


Chart indicates calculated capacity in grams of carbon disulfide that are adsorbed by each laboratory-tested* vent filter. Based on this data, SeaLand SaniGard vent filters will outlast competitive filters by factors of 2.4 to 12.6 times longer.



For optimum vent filter performance

Replace vent filter cartridge at beginning of every boating season.

Do not use "retrofit" kits or other less-effective filters.

Dispose of complete expired cartridge and replace with authentic SaniGard vent filter – it's the safest and surest way to long-lasting odor-free, trouble-free performance.

Do not overfill holding tank – empty it on a regular basis.

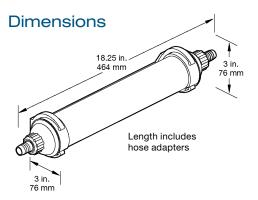
Risk of flooding and deactivating a vent filter exists if holding tank contents enter the vent line. Install SeaLand tank level monitor system to help prevent waste tank overfill.

SeaLand® SaniGard™ Vent Filter Specifications

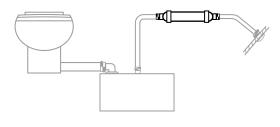
| Model | Description | Fitting Size * |
|-----------|---|----------------|
| 309310002 | Vent filter cartridge, mounting bracket, hardware | 5/8 in 16 mm |
| 309310001 | Vent filter replacement cartridge only | 5/8 in 16 mm |
| 309310007 | Vent filter cartridge, mounting bracket, hardware | 3/4 in 19 mm |
| 309310005 | Vent filter cartridge, mounting bracket, hardware | 1 in 25 mm |
| 309310006 | Vent filter replacement cartridge only | 1 in 25 mm |
| 309310003 | Vent filter cartridge, mounting bracket, hardware | 1-1/2 in 38 mm |
| 309310004 | Vent filter replacement cartridge only | 1-1/2 in 38 mm |

CAUTION - Do not use SaniGard vent filter for holding tanks with waste that is treated through onboard sewage treatment systems using chlorine or other strong oxidizing agents.

^{*} Vent hose ID required for installation. Specifications subject to change without notice.



Installation Diagram



DOMETIC CORPORATION, SANITATION DIVISION

13128 SR 226, PO Box 38 | Big Prairie, OH 44611 USA | 330-496-3211 | Fax 330-496-3097 www.Dometic.com | SeaLand@DometicUSA.com







^{*} Vent filter tests conducted by Intertek Group, Chicago, IL, USA.